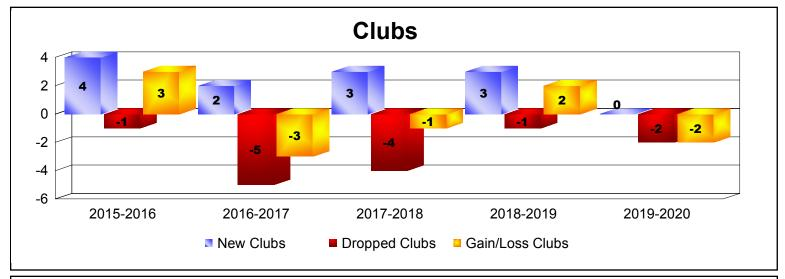
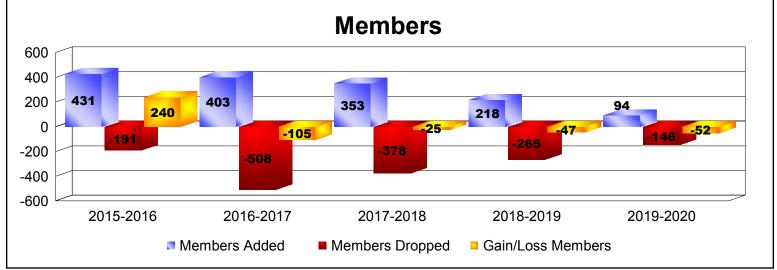
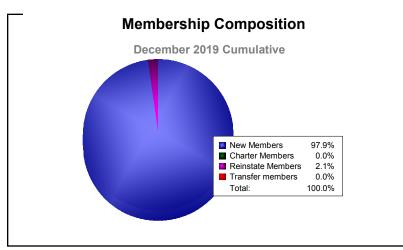
District G 2

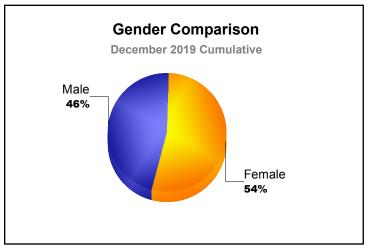
As of December 2019 Cumulative

Year	New Clubs	Dropped Clubs	Gain/ Loss Clubs	New Members	Charter Members	Reinstate Members	Transfer Members	Total Member Added	Total Members Dropped	Gain/ Loss Members
2015-2016	4	-1	3	326	90	14	1	431	-191	240
2016-2017	2	-5	-3	259	63	36	45	403	-508	-105
2017-2018	3	-4	-1	175	122	54	2	353	-378	-25
2018-2019	3	-1	2	105	101	11	1	218	-265	-47
2019-2020	0	-2	-2	92	0	2	0	94	-146	-52
Average	2	-3	0	191	75	23	10	300	-298	2









MBR0065 Page 1 of 1 1/6/2020 4:32:02AM